BUILDING AZKOYEN GROUP EXPERIENCES

COFFEE PERFECTION

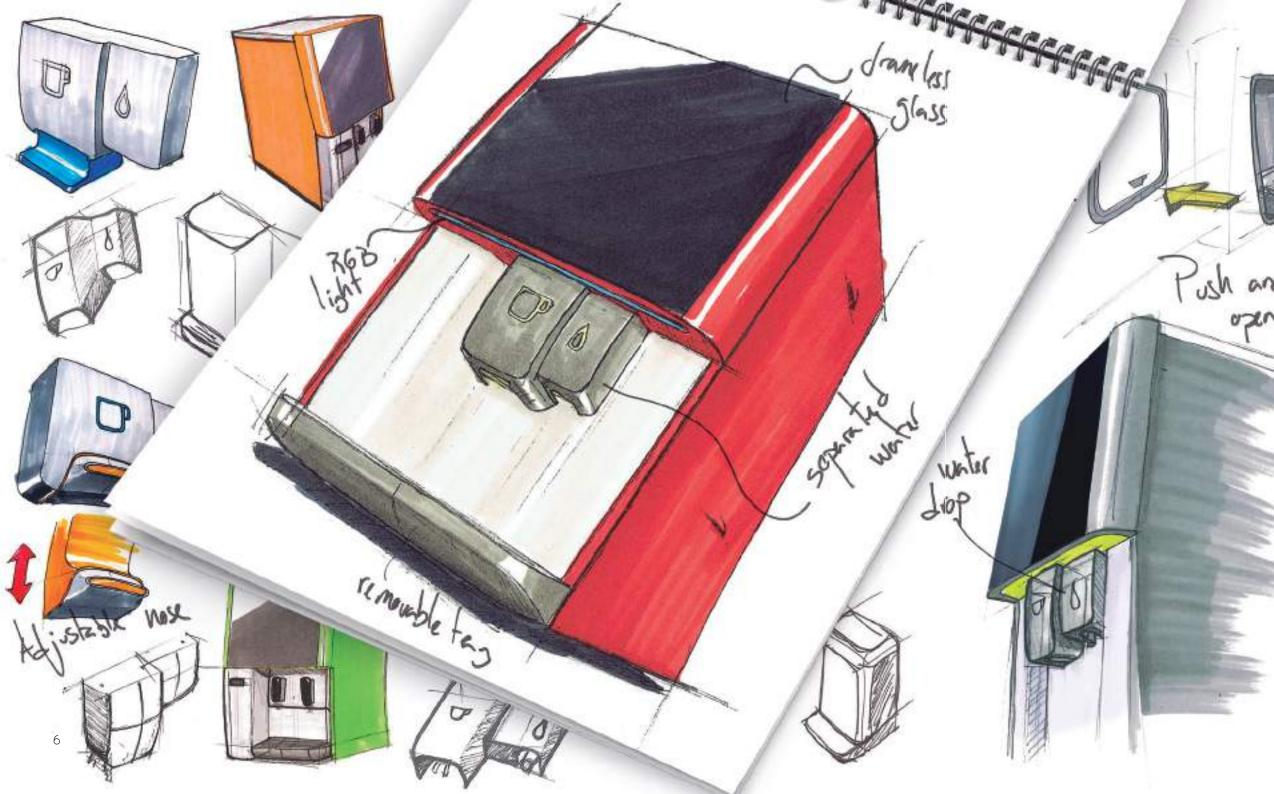
Coffee is a constant in our everyday lives. Any time, any place; coffee is the catalyst that brings people together, to enjoy and to share. There are countless ways to prepare coffee and an infinite variety of coffee recipes – it's possible to say that there's a particular coffee out there for every lover of the world's favourite beverage.

Coffee drinking was first discovered by Ethiopian monks hundreds of years ago, but it's never been more popular: coffee brewing and preparation methods have evolved constantly to meet changing consumer tastes.

That's why every Vitro development is focussed on extracting the best possible coffee according to contemporary tastes, to provide the consumer with the perfect coffee experience.



#COFFEEXPERIENCES



ATTENTION TO DETAIL

The Vitro range of professional hot beverage machines is designed with attention to every detail. After investigating the current design trends in the coffee industry and finding out what consumers and operators expect from an automatic coffee machine, we believe we've created a machine that combines our experience as manufacturers with a contemporary, aesthetic and timeless design.

Every aspect of Vitro enhances the user experience, the culmination of which sets the range apart from other beverage systems. Thanks to our uncompromising focus on continuous development and innovation, we've fused our growing knowledge with the demands of a fast-changing world.

We've focused on what's most important: offering the best machine and the best product; taking care of the smallest details and giving unmistakeable personality and identity to the whole Vitro range.

7



THE ULTIMATE EXPERIENCE

Vitro's smoked glass door and touch screen user interface elegantly displays a comprehensive menu. It's a state of the art combination that will complement any location.

The user display, together with the cup positioning lighting system and intuitive tray position, guides the user through a simple and pleasing experience, every time they order a drink.

The customisable mood lighting installed along the door can easily be changed to match any colour scheme. The intelligent lighting system for the dispensing area and the beverage locator can also be changed to suit its environment.



DRINK TECHNOLOGIES



The Vitro Espresso system tamps and brews freshly ground coffee with 9 bar pressure. This is the accepted pressure to achieve the best results, delivering the ideal crema and body.


FRESH BREW TEA

The Vitro Fresh Leaf tea paperless brewing system infuses the tea by filtering hot water through the leaf tea.

The Vitro optimised soluble technology ensures that every soluble product is mixed at the ideal speed. The Vitro mixing bowl is developed to obtain a crema from soluble coffee, whereas the soluble milk system assures that milk is served with the desired consistency for every recipe.



Coffee is brewed at low pressure, by extracting hot water through the coffee. Subsequently, the coffee is agitated to obtain the desired crema.



FEATURES

TOUCH SELECTION

Selections on Vitro machines are made by a simple touch, thanks to the integrated capacitive selection panel situated behind the machine's smoked glass. (excludes Vitro S1)



LED lighting provides a stylish look to the machines whilst illuminating the dispensing area.

HOT WATER SPOUT

The separate hot water spout avoids cross contamination between coffee and other soluble products.





REMOVABLE TRAY

 \mathbb{Q}



Enables liquid waste removal without opening the machine door, for increased efficiency.

$O_{\sqrt{O}} > USB CONNECTION$

Machine program and settings can be downloaded and uploaded via a USB key (excludes Vitro S1 and Vitro S5)

(\triangleright) MEDIA SCREEN

A 10.1 inch HD Media player for inspirational or promotional videos is included as an option. Content can be easily uploaded via USB port or HDMI feed. The screen includes a remote control for programming. An additional RSS Airgoo feed can be integrated.



VITRO S SERIES

The Vitro S ensures you can provide your customers the drinks they want, just as they like them. The core features of Vitro S are its speed and reliability, so you can relax while Vitro provides your customers with a pleasant coffee experience.

VITRO S HAS ALL THE DRINK TECHNOLOGIES TO CHOOSE FROM

The Vitro S series is the most versatile of the range when you're talking about hot beverage technology. It represents the current diversity of coffee/tea serving and preparation. You can choose the technology that matches the tastes of all your customers. So everyone can find the drink they're looking for.

STRAIGHT FORWARD SELECTION

The contemporary look of the machine will grab the attention of your customers. Furthermore, the elegant and intuitive selection panel will tempt your customers to buy. In a matter of seconds, they'll have the drink they really want in their hands.

DURABLE & CONSISTENT

The Vitro S range is made for high demand locations where machine limits are tested. You can face any peak service period with complete peace of mind as every single drink delivers exactly what your customers want.

MAKE YOUR CUSTOMERS HAPPY

Cater for your customers' needs with the drink they desire, wherever and whenever they want it. Vitro S machines are your automatic Barista – capable of serving your customers the drinks they want 24/7.

FIRST IMPRESSIONS

Making a good first impression helps you earn your customers' trust and loyalty. Every machine in the Vitro S range adds style to any location. Furthermore, the Vitro S4 machine can feature, as an option, a 10.1-inch media screen to display promotional or inspirational videos that will engage with any customer.

A MACHINE FOR EVERY SITUATION

Every model in the Vitro range has been designed to fulfil the different requirements of each and every location. The Vitro S1 and Vitro S2 compact footprints make them ideal for offices or catering services where space is at a premium. The Vitro S4 Instant can provide jugs of coffee for those moments of high demand, such as meetings and conference break-outs. The Vitro S5 capacity and security accessories makes it ideal for unattended, high-demand locations.

QUICKLY READY TO SERVE AGAIN

Time means money! The Vitro S range makes cleaning and maintenance quick and easy so you can get your machines back into service.







White Cotlee

Latte Macchiato





Mocha



15

VITRO S1 ESPRESSO

The Vitro S1 Espresso is a compact coffee machine designed to provide the highest quality of coffee espresso based drinks into any location that consumes less than 60 cups per day.





55 Hot Water





Removable Tray

Water 2 height Cup Stand Tank

√ 27.5 Kg Machine

Technical features

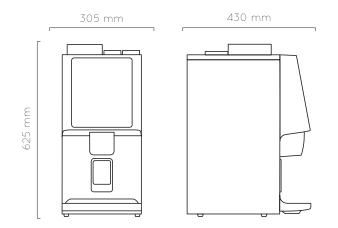
0.315 litres Pressure Boiler capacity 1.1 kW Max. power Pressure Boiler 0.8 Bar Min. / 10 Bar Max. Water Pres

Machine Capacity

Coffee beans Powdered Milk Chocolate Coffee Cakes



| | : | 🕲 230 Vac / 6.5A / 1.5k |
|---------------|--------------------------------------|-----------------------------|
| | Productivity per hour | |
| \$\$ \[\] | Hot water per hour 9.9 litres. | (Espresso) |
| \ominus | Espresso 90 cups. | ssure |
| ⓓ | Soluble drink 90 cups. | |
| \bigcirc | Cappuccino 70 cups. | 1200 g / 171 cups |
| | Drink Capacity | 600 g / 150 cups |
| \ominus | Espresso 150 cups. | 800 g / 40 cups 80 cakes |
| \bigcirc | Cappuccino (Powdered Milk) 150 cups. | |
| ∇ | Chocolate 40 cups. | |



VITRO S1 INSTANT

The Vitro S1 Instant has been designed to fit the smallest spaces, it is an autonomous automatic coffee machine including four soluble products as standard – providing the consumer with a varied selection of hot beverages to choose from.





Removable Tray

€₽



2 height Cup Stand



Water

🛆 21 Kg Machine

Technical features

0.315 litres Pressure Boiler capacity 1.1 kW Max. power Pressure Boiler 0.8 Bar Min. / 10 Bar Max. Water Pressure

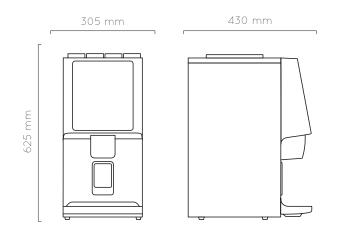
Machine Capacity

Instant Coffee Decaf Coffee Powdered Milk Chocolate



Productivity per hour Hot water per hour 9.9 litres. essure A00 g / 250 cups 400 g / 250 cups 400 g / 250 cups 600 g / 150 cups 800 g / 40 cups Cappuccino (Powdered Milk) 150 cups. Chocolate 40 cups.

🕲 230 Vac / 6.5A / 1.5kW / 50 Hz



VITRO S2 INSTANT

Is a quick and compact soluble machine that features two coffees, chocolate and milk as standard, together with the ability to substitute sugar or other soluble products.





Instant



Selection

₩FGB Led



USB

Connection



Removable Tray

Hot Water Spout



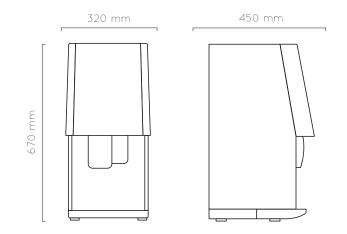
Technical features

5.3 litres atmospheric Boiler capacit
2.80 kW Max. power atmospheric B
0.8 Bar Min. / 10 Bar Max. Water Pre

Machine capacity

Sugar Instant Coffee Powdered Milk Chocolate

| Eco mode | ₩ E | 🕲 230 Vac / 13A / 3kW / 50 Hz |
|------------|--------------------------------------|-------------------------------|
| 4 | Productivity per hour | |
| \sum_{i} | Hot water per hour 45 litres | Instant product) |
| \ominus | Espresso 240 cups. | er re |
| ⓓ | Soluble drink 240 cups. | · • |
| \bigcirc | Cappuccino 80 cups. | 500 g / 250 cups |
| | Drink Capacity | 425 g / 265 cups |
| | | 200 g / 300 cups |
| \Box | Espresso 265 cups. | 1200 g / 60 cups |
| \bigcirc | Cappuccino (Powdered Milk) 265 cups. | |
| | | |



Chocolate 60 cups. 🛛 💭

VITRO S3 FRESH BREW TEA

Incorporates a paperless fresh leaf tea brewing system, which adds freshly prepared leaf tea based drinks to the Vitro menu.







Selection

æ

Tray





Connection





Hot Water Spout



Brew Tea

🛆 35 Kg Machine

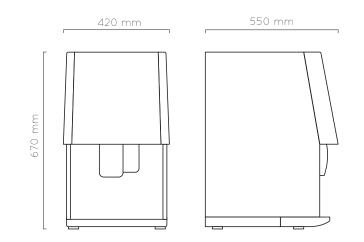
Technical features

2.4 litres atmospheric Boiler capac 2.80 kW Max. power atmospheric 0.8 Bar Min. / 10 Bar Max. Water Pre

Machine capacity

Leaf Tea Instant Coffee Powdered Milk Chocolate Sugar

| 🕲 230 Vac / 12A / 3kW / 50 Hz | | ₩. | ¥ Eco mode | |
|-------------------------------|--|--------------------------------------|------------|--|
| | | Productivity per hour | | |
| acity (Instant product) | | Soluble drink 240 cups. | ⓓ | |
| e Boiler Pressure | | Cappuccino 80 cups. | \bigcirc | |
| | | Drink Capacity | | |
| 1000 g / 400 cups | | Espresso 265 cups. | \ominus | |
| 425 g / 265 cups | | Cappuccino (Powdered Milk) 265 cups. | \bigcirc | |
| 1200 g / 300 cups | | | 0 | |
| 1200 g / 60 cups | | Chocolate 60 cups. | \Box | |
| 1500 g / 250 cups | | | | |





VITRO S3 BEAN TO CUP

Offers a combination of freshly-ground and brewed bean coffee, chocolate and milk.

R

Touch Selection

Tray





RGB Led



Сир



USB Connection

Hot Water Spout



🛆 44 Kg Machine

Technical features

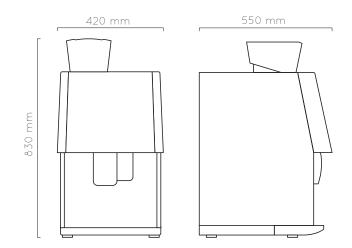
2.4 litres atmospheric Boiler capacity2.80 kW Max. power atmospheric Boi0.8 Bar Min. / 10 Bar Max. Water Press

Machine capacity

Coffee beans Powdered Milk Chocolate Grout Bin



| | 🕲 230 Vac / 12A / 3kW / 50-60 Hz | Ŷ | Eco mode |
|------------------------------|----------------------------------|--------------------------------------|------------|
| | | Productivity per hour | |
| ty (Instant product) | | Hot water per hour 30 litres | 55 |
| oiler ssure | | Espresso 125 cups. | \ominus |
| | | Soluble drink 240 cups. | ⓓ |
| 1600 g / 200 cups | | Cappuccino 80 cups. | \bigcirc |
| 1200 g / 300 cups | | Drink Capacity | |
| 1200 g / 60 cups 65 cakes | | Espresso 200 cups. | \ominus |
| | | Cappuccino (Powdered Milk) 200 cups. | \bigcirc |
| | | Chocolate 60 cups. | \Box |



VITRO 54



VITRO S4 INSTANT

Is ideal for those locations where capacity is critical. It has the same configuration as the Vitro S2 Instant - with an additional 30% volume. The machine has a large capacity boiler for continuous supply and is prepared for jug serving. Additionally, a 10.1 inch screen can be installed as an option to deliver promotional or allergen/ nutritional information.

Selection

€₽

Tray





RGB Led

FP





USB Connection Removable Hot Water Spout



 \square High





Screen

🛆 38 Kg Machine

Technical features

10 litres atmospheric Boiler capacity 2.80 kW Max. power atmospheric Boi 0.8 Bar Min. / 10 Bar Max. Water Press

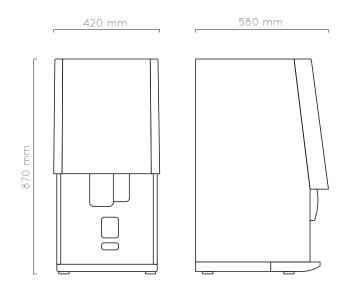
Machine capacity

Sugar Instant Coffee Powdered Milk Chocolate



| ¥ Eco mode | ¥ | 🕲 230 Vac / 12A / 3kW / 50 Hz | |
|------------|--------------------------------------|-------------------------------|---------------------------------------|
| hour | Productivity per hour | | |
| itres 💆 | Hot water per hour 70 litres | | (Instant product) |
| ups. 🕁 | Espresso 240 cups. | | biler ssure |
| tups. | Soluble drink 240 cups. | | |
| ups. | Cappuccino 80 cups. | | 1950 g / 325 cups |
| acity | Drink Capacity | | 600 g / 375 cups 1560 g / 390 cups |
| ups. 🗩 | Espresso 375 cups. | | 1560 g / 78 cups |
| ups. 🕞 | Cappuccino (Powdered Milk) 375 cups. | | |

Chocolate 78 cups. 🛛 💭



VITRO 54



VITRO S4 FRESH BREW TEA

Capacity is similar to what you'd expected in freestanding machines. This quick service machine is capable of producing a freshly brewed tea in just 20 seconds. A 10.1 inch HD Media player for inspirational or promotional videos can be included as an option.





` ₩ **RGB** RGB Led



Connection



Removable Tray

€₽

Selection

Hot Water Spout



P Fresh Brew Tea Screen



Technical features

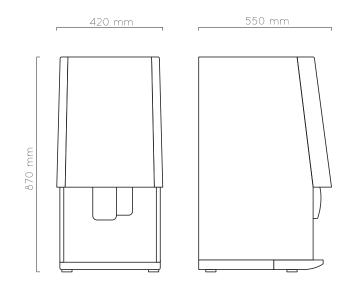
2.4 litres atmospheric Boiler capaci 2.85 kW Max. power atmospheric Bo 0.8 Bar Min. / 10 Bar Max. Water Pre

Machine capacity

Leaf Tea Instant Coffee Powdered Milk Chocolate Sugar



| Eco mode | | 🕲 230 Vac / 12A / 3kW / 50 Hz | |
|------------|--------------------------------------|-------------------------------|--|
| | Productivity per hour | | |
| | Soluble drink 240 cups. | ty (Instant product) | |
| \bigcirc | Cappuccino 80 cups. | oiler ssure | |
| | Drink Capacity | | |
| \ominus | Espresso 375 cups. | 1646 g / 660 cups | |
| \bigcirc | Cappuccino (Powdered Milk) 375 cups. | 600 g / 375 cups | |
| _ | | 2470 g / 620 cups | |
| | Chocolate 123 cups. | 2470 g / 123 cups | |
| | | 1950 g /325 cups | |



VITRO 55

VITRO S5 ESPRESSO

Offers the authentic taste of real espresso. The Vitro S5 offers 10 selection buttons and integrates a cup stand. This machine is recommended for unattended locations thanks to its high capacity and secured tray.





O√O⊳



` ↓ ↓ LED Led Selection



Tray

 \square

High

Capacity

\$ ń



Hot Water Spout





tray



∫[∩]∖ 55 Kg Machine

Technical features

0.7 litres Pressure Boiler capacity 1.4 kW Max. power Pressure Boiler 0.8 Bar Min. / 10 Bar Max. Water Pr

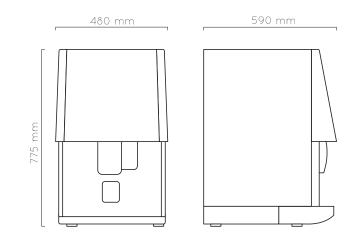
Machine capacity

Coffee beans Decaf Coffee Powdered Milk Chocolate Grout Bin

🕲 120-230 Vac / 12A / 1,8kW / 50-60 Hz

🖤 Eco mode

| | Productivity per hour | |
|------------|--------------------------------------|-------------------------|
| \$5 | Hot water per hour 25 litres | J (Espresso/Fresh milk) |
| \ominus | Espresso 90 cups. | er Pressure |
| Ū | Soluble drink 240 cups. | |
| \ominus | Cappuccino 80 cups. | 2600 g / 370 cups |
| | Drink Capacity | 450 g / 282 cups |
| _ | | 4000 g / 500 cups |
| \ominus | Espresso 370 cups. | 2300 g / 115 cups |
| \bigcirc | Cappuccino (Powdered Milk) 370 cups. | 200 Cakes |
| \Box | Chocolate 115 cups. | |



VITROCOFFEE.COM

U.K.

Unit 1, Interplex 16, Ash Ridge Road, Bradley Stoke, Bristol, BS32 4QE Tel.: 01275 844 471

España

Avda. San Silvestre, s/n 31350 Peralta (Navarra) Tel.: +34 948 709 709 **Deutschland** Am Turm 86 53721 Siegburg Tel.: 02241-595 70

France 6 Allée de Londres Le Madras Bat C2 91140 Villejust Tel.: 01 69 75 42 10 **Portugal** Bela Vista Office Estrada de Paço

2735-336 Cacem

Tel.: 1210 985 212

de Arcos, 66

Colombia Via la Virginia, Corregimiento

Caimalito. Bodega B-16. Zona Franca Internacional Pereira Tel.: +57 6 31 105 13

United States

3809 Beam road, Suite H Charlotte, North Carolina 28217 Tel.: (803) 524-1008

Coffee & Vending Systems Division



